MultiPlexBox

BALANCED AIR DISTRIBUTION FOR BOTH THE SUPPLY AND EXTRACT AIR, DOMESTIC RESIDENTIAL AND COMMERCIAL APPLICATIONS



















MORE THAN 60 YEARS' OF EXPERIENCE

Founded in 1955, Airflow has grown from one man's expertise in fan design and air flow measurement into a thriving international group. Renowned for its innovative approach to new product development and air movement techniques, Airflow can offer you a variety of ventilation solutions to suit your needs.

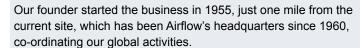
With our headquarters in High Wycombe, Airflow has subsidiaries in Germany and the Czech Republic and has global distributors from Norway to New Zealand.

Listening to the requirements of our customer enables Airflow's knowledgeable and committed staff to continually develop new and innovative products that raise standards and provide long term, reliable ventilation solutions.



UNITED KINGDOM

High Wycombe (Head Office)







GERMANY

Airflow has been serving ventilation products and air measurement devices to the German and European markets for over 50 years. Operating near Cologne, Airflow Germany has their own customer service, sales and technical sales teams.





CZECH REPUBLIC

Founded in Prague over 20 years ago, the Airflow Czech Republic team offer sales and servicing of ventilation products for the Eastern European market.



THE MULTIPLEXBOX FOR SMART AIR DISTRIBUTION



The MultiPlexBox offers volume flow control, sound attenuation, air distribution and a system control compatible with most central ventilation units.

Its major benefit is the demand-oriented supply and extract air volume in domestic, residential and commercial applications, ensuring a quiet, economical and efficient operation.

The MultiPlexBox has been designed to be both reliable and sustainable. The engineering of the product has allowed installation and commissioning to be as simple as possible. Service and maintenance have also been considered when developing the unit to ensure ease of access.

THE COMPLETE SOLUTION

A FLEXIBLE DISTRIBUTION SYSTEM DESIGNED FOR DOMESTIC, RESIDENTIAL AND COMMERCIAL VENTILATION APPLICATIONS

Flexibility

The MultiPlexBox is a complete air distribution system which when used with the Airflex Pro semi-rigid ducting will provide a newly developed ventilation solution. The ducting can be simply changed from round to elliptical if needed, with an adapter.

High performance reliability for practical use

The MultiPlexBox ensures fast and easy commissioning due to the reduced need to adjust the unit. Different areas in a large room can be independently ventilated and different air volumes can be supplied depending upon the demand. The MultiPlexBox will replace multiple individual components if you were to recreate what the Multiplex box can offer (2 x silencers, 2 x volume flow controllers, 2 x sound attenuators, air quality sensors).

Perfectly designed for easy service and maintenance

The MultiPlexBox has been designed to allow for regular maintenance with ease. This ensures the unit performance is not impaired.

Easy to install

The slim design of the MultiPlexBox allows for installation in the ceiling voids as well as on the wall and floor. The MultiPlexBox is a reliable air distribution system for Domestic, Residential and Commercial applications such as: Apartments, care homes and office buildings.

Top engineered design

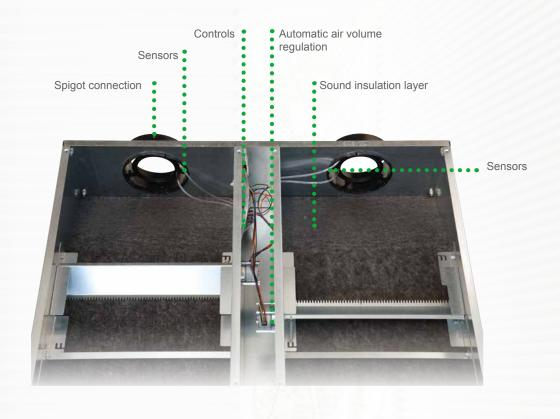
The air will optimally flow through the MultiPlexBox due to minimal designed resistance (small friction force) of the smooth inner surfaces.



FEATURES AND BENEFITS

- Simple design planning due to low weight and compact dimensions.
- Highly durable material with flexible properties.
- Low flow resistance and high noise attenuation.
- Fast and effortless installation.
- Airflex Pro connections are airtight due to the sealing ring design.
- Flexible mounting positions, on the floor, ceiling or wall.

COMPONENTS



APPLICATION

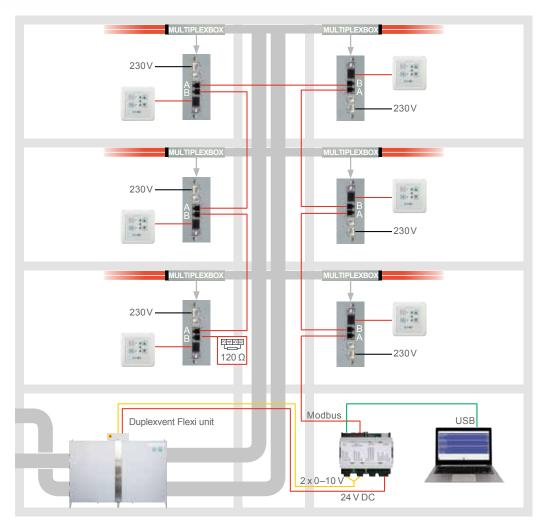


The MultiPlexBox is a great air distribution unit for blocks of flats or apartment buildings. In just one compact unit, the MultiPlexBox perfectly combines the following four features: volume flow control, virtually silent operation, efficient air distribution and demand-driven control.

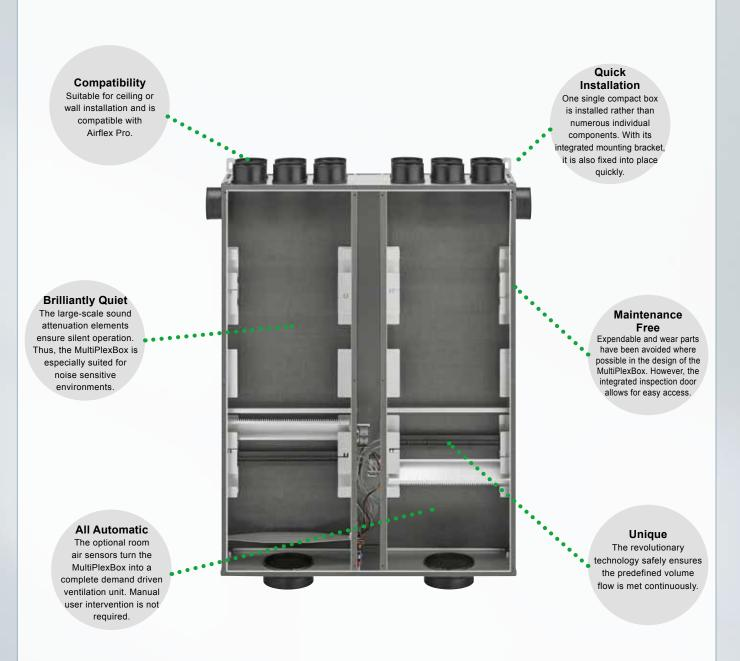
The MultiPlexBox manages the ventilation of individual apartments separately optimising the total system operation.

In addition, the MultiPlexBox system is perfectly designed to work with the Duplexvent Flexi and Multi commercial MVHR (mechanical ventilation with heat recovery) units and the Airflex Pro semi-rigid ducting.

The diagram below shows the configuration of a system using the ECO Element Controller in each dwelling and a Central Controller with USB connection.



ENGINEERED WITH YOU IN MIND



ADVANCED TECHNOLOGY

By combining four key air management features into one compact air distribution box the MultiPlexBox ensures exceptional ventilation control in maisonettes, flats and apartment blocks where the buildings ventilation requirements are supplied from a central source. The primary Mechanical Ventilation with Heat Recovery (MVHR) unit may be installed in a basement, plant room or on an enclosed roof top and ducted to each dwelling.

Installing a single, compact, low profile MultiPlexBox that can handle both supply and extract air centrally ducted to the apartment, enables the occupant to benefit from four key options to individually regulate their own indoor environment.

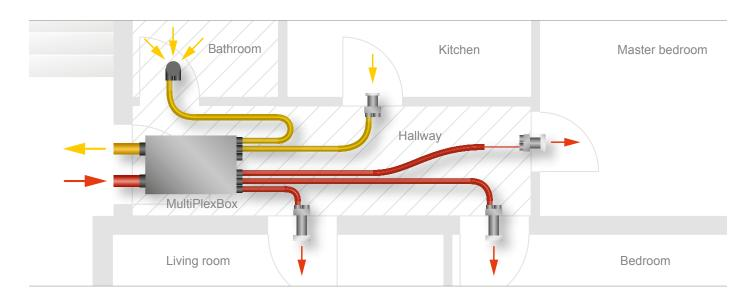
- On-demand air volume control within the home.
- Whisper silent air movement throughout the dwelling.
- Up to seven Airflex Pro supply and seven extract radial ducting room connection options for comprehensive ventilation.
- Easy to use automatic and manual wall mounted control panel options.
- Optional VOC and humidity sensor to help protect against Toxic Home Syndrome.

As each MultiPlexBox is independently controlled within the dwelling each occupant becomes self-sufficient from the central air handling unit. This means each dwelling has the flexibility of setting their own indoor ventilation preferences by the user and adjusting either manually or automatically to meet the demands of their own lifestyles.

In addition to the standard inbuilt features, an optional Volatile Organic Compound (VOC) with humidity sensor can be integrated into the box to provide an even higher level of ventilation demand control based on monitoring the indoor air quality. The personal health and wellbeing issues surrounding Toxic Home Syndrome are now well understood and this increased level of control will help mitigate the potentially harmful effects of breathing noxious gasses and airborne particulates.

The MultiPlexBox is used in conjunction with the **AIRFLEX PRO** ducting and components to provide a low energy leak free system.





COMMISSIONING AND CONTROL

The commissioning of the MultiPlexBox is convenient and fast with its intuitive PC software:

- Start software > Enter air volumes > Done!
 Complex and time consuming pressure difference measurement is eliminated.
- Individual fine-tuning: Various additional configuration options are available where required.
- Once set, the defined parameters can be saved on a PC and transferred to other boxes.

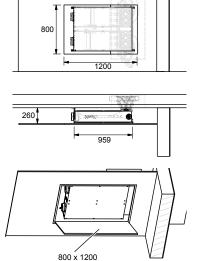
All MultiPlexBoxes can be combined in one network and centrally managed. It could not be any more convenient!

- Advanced software enables central commissioning of all MultiPlexBoxes in the network, either on-site or via the Internet.
- The Ultimate Solution: Using Multiplexboxes in conjunction with a centrally located MVHR unit, culminates in a highly efficient system. Each MultiPlexBox installation enables precise air requirement, which when adjusted is able to communicate back to the main system where airflows are internally adjusted. This reduces energy consumption of the whole system, without compromising individual needs.

MULTIPLEXBOX INSTALLATION IN A VOID


When installing the MultiPlexBox behind a suspended ceiling or hollow wall, a service door will be required with internal dimension of 800 x 1200 mm. Depending on the application on site, it is recommended that the service door be fitted with hinges. This service door should be suitably positioned to give access to the MultiPlexBox maintenance cover.





TYPICAL SUSPENDED INSTALLATIONS

Below are horizontal and vertical application images using the connection plate and duct support set.





TECHNICAL DATA

Specification	MultiPlexBox
Supply Airflow	11 l/s to 61 l/s
Extract Airflow	11 l/s to 61 l/s
Volume flow	40 m³/h to 220 m³/h
Pressure loss for the MultiPlexBox @55ls	79 pa
Airflow Tolerance	+/- 4 m³/h
Maximum noise level	23 dB
Suitable for dwellings up to	230 m²
Weight	25 kg
Power Supply	230 V / 1 PH / 50 Hz
Power Consumption	6 W
Ingress protection	IP40
Setting steps	on the control panel +/-3 m³/h
Unit Supply Ports	2 x 125 Ømm
Connection Ports	

Note:

- 1) With a volume flow of 30 m³/h per room valve, no more than 2 x 7 room valve should be used at the same time.
- 2) Optional unit connections can only be used with accessories.

Connection Ports 90001255 14 x 75 Ømm 90001256 14 x 75 Ømm 90001257 14 x 75 Ømm 90001258 2 x 125 Ømm

Insertion attenuation (according to EN ISO 7235)

Frequency (Hz)	125	250	500	1000	2000	4000	8000
Supply Side (dB)	8	23	26	20	17	36	>40
Extract Side (dB)	8	23	25	17	15	37	>41

The insertion losses in dB, of the unit at frequency bands.

Insertion loss is the rating used to define how efficiently the unit will attenuate airborne sound.

Sound at end of 75mm pipe

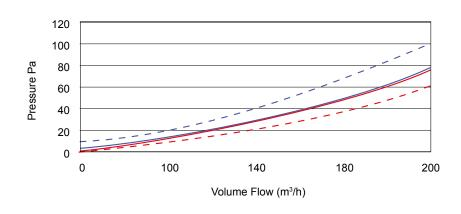
Dampner Opening %	0	0	25	50	50	75	100	100
System Pressure (Pa)	300	390	200	150	180	150	90	136
Air volume (m3/h)	61 (*3)	80 (*3)	70	132	146	160	132	160
Channel End 75mm (dB)	< 17	< 17	< 17	22	25	26	20	25


With varying levels of internal dampner opening

Pressure

Air volume flow (m3/h)	60	100	140	180	220
90001258 Supply	9 pa	22 pa	43 pa	70 pa	100 pa
90001258 Extract	5 pa	15 pa	32 pa	53 pa	78 pa
90001257 Supply	6 pa	16 pa	32 pa	52 pa	76 pa
90001257 Extract	4 pa	12 pa	24 pa	40 pa	62 pa

Pressure of straight through and 75 mm variants of MultiPlexBox, at airflow volumes (also see graph below).





CONTROL OPTIONS



Sensor supported operation

Extremely convenient hands-free operation: once set, operation is always perfect.

- Sensors for demand-controlled ventilation.
- Intelligent solution for user-independent operation.
- Available as an air humidity sensor or as a combi sensor with additional VOC detection.
- Automatic and continuous assurance of the necessary air volumes.
- For direct installation in the MultiPlexBox.



Basic Controller

A solution that is just as economical as functional for manual or automatic operation.

- Functional and discreet LED control panel in the compact switch dimensions (80 x 80 mm).
- Manual operation: Choice of four ventilation stages with freely definable air volumes.
- Automatic operation: The MultiPlexBox adjusts the air volume to the demand (using sensor, optional).
- Full power in no time at all: Activation of intensive ventilation quickly ensures the best air quality (party ventilation).



Touch Screen Controller

High quality control with the touch screen gives more visual interaction.

- Design control panel with glass surface.
- Intuitive, manual operation: The MultiPlexBox adjusts the air volume to the demand (using sensor, optional).
- Displays all important parameters, such as the current ventilation stage and temperature.
- Creation of an individual weekly programme.





The universal control device is for networking different MultiPlexBoxes and a ventilation unit together. Using this technology the entire ventilation system can run in optimal conditions automatically.

The universal control device also enables the central command of up to 255 units using a single computer and significantly saves you time spent on site.

The device works by enabling the ventilation unit to control its flow rates and the MultiPlexBox to control its internal air regulation according to your local air conditions.

The system is continuously adjusted through sensors to give you the best airflow rates and offers optimal performance paired with efficient energy consumption. This also results in the reduction of sound output, as the unit will never run more than it needs to.



Air humidity sensor

Air humidity sensors are available as an accessory, this sensor serves to regulate the air volume flow depending on your rooms air humidity and thus optimises moisture protection in the room.

The sensor is contained within the unit and will operate its internal dampers automatically, opening and closing them depending on whether the room needs air.

Sensor sensitivity and operation can be set up within the commissioning software.

Humidity & VOC Sensor

A VOC air quality and humidity sensor is available as an accessory. The Sensor is used to record and control the air quality according to the amount of undesirable VOCs in the local room air.

The VOC sensor measures volatile organic substances VOCs which come from food, furniture, carpets and other undesirable smells. The sensor filters these out of your home automatically, by communicating with the unit and opening and closing its internal dampers to increase airflow.

The sensitivity of the VOC and humidity sensor can be set in the commissioning software.







DIMENSIONS



The standard 2x6 Supply and Extract Airflex Pro connections are orientated 90 degrees to the main body. 1x extra port for supply and extract is located on the side of the unit. These are facilitated by knockout points. Compact design with easy installation and maintenance. Please see above image for the individual dimensions. The supply air to the dwelling is on the right hand side in this unit as you look at the unit.



The standard 2x6 Supply and Extract Airflex Pro connections are orientated 90 degrees to the main body. 1x extra port for supply and extract is located on the side of the unit. These are facilitated by knockout points. Compact design with easy installation and maintenance. Please see above image for the individual dimensions. The supply air to the dwelling is on the left hand side in this unit as you look at the unit.



The standard 2x6 sets of Supply and Extract Airflex Pro connections are orientated to give straight through duct connections. 1x extra port for supply and extract is located on the side of the unit. These are facilitated by knockout points. Compact design with easy installation and maintenance. Please see above image for the individual dimensions. Unit supplied with two inspection covers, one on each side enabling the unit to be left or right handed.

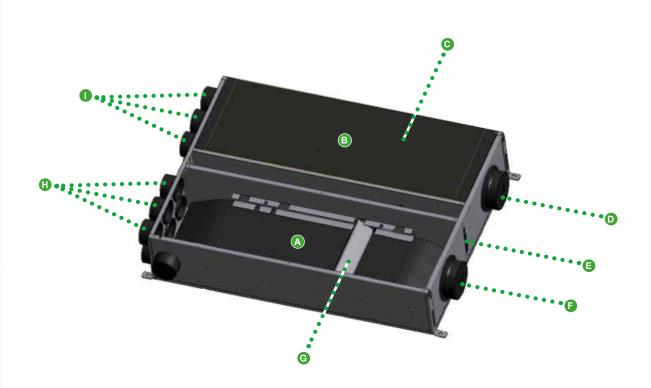


Standard 4x 125mm Ports are placed at the top and bottom of the item to give straight through duct connections. Compact design with easy installation and maintenance. Please see above image for the individual dimensions. Unit supplied with two inspection covers, one on each side enabling the unit to be left or right handed.

INTERNAL VIEW OF THE MULTIPLEXBOX

COMPONENTS

Below is a view of the MultiPlexBox with the sound attenuation removed from side (A). This shows a clear view of the internal workings of the box.



PART DESCRIPTION

A Supply air chamber Chamber for circulating supply air

© Sound insulation Protection from noise pollution

Exhaust air port Removes the extracted air from

the system

Control/connector
 Connection for controller with

ventilation regulation

Supply air port Receives fresh supply air

Control Damper

Regulates how much supply air is provided by blocking off its flow automatically according to sensor input.

Supply connections

Ports for connecting to your supply valves

Extract connections

Ports for connecting to your extract valves

COMPONENTS

>>>>

MultiPlexBox Pro Right



Part Number - 90001255

Compact unit for the connection of supply and extract air

Dimensions 1001 x 400 mm

Top x 14 spigots Ø 75 mm Suitable for use with Airflex Pro ducting

Bottom x 2 spigots Ø 125 mm

MultiPlexBox Pro Left



Part Number - 90001256

Compact unit for the connection of supply and extract air

Dimensions 1001 x 400 mm

Top x 14 spigots Ø 75 mm Suitable for use with Airflex Pro ducting

Bottom x 2 spigots Ø 125 mm

MultiPlexBox Pro Straight-through



Part Number - 90001257

Compact unit for the connection of supply and extract air

Dimensions 1040 x 400 mm

Top x 14 spigots Ø 75 mm Suitable for use with Airflex Pro ducting

Bottom x 2 spigots Ø 125 mm

MultiPlexBox 125mm Straight-through



Part Number - 90001258

Compact unit for the connection of supply and extract air

Dimensions 1040 x 400 mm

Top x 2 spigots Ø 125 mm

Bottom x 2 spigots Ø 125 mm

Connection Set



Part Number - 90001247

For ceiling installation with the connection plate

Set comprises 12 single duct connectors and mounting brackets

Mounting brackets and duct connectors to be used in conjunction with connection plate - part number 90001252

Connection Plate



Part Number - 90001252

For installation in concrete ceilings

Dim. (WxHxD) 776 x 50 x 255 mm

2 x 6 single nozzles DN75

For direct connection of box to the ducting system in the ceiling to be used in conjunction with connection set - part number 90001247

COMPONENTS

Humidity Sensor



Part Number - 90001248

Used to monitor humidity levels in the extract air and adjust the internal dampers to increase/decrease airflow

Humidity & VOC Sensor



Part Number - 90001249

Senses humidity and VOC levels in the extract air and adjust the internal dampers to increase/decrease airflow

Central Controller



Part Number - 90001246

Central control, configuration and management of all connected boxes Networking of up to 256 boxes Fan-optimiser function Suitable switching power supply

Basic Controller



Part Number - 90001253

Manual 4 stage operation or automatic mode for a flush mount

Dim. (W x H x D) 80 x 80 x 10 mm

4 stage with LED, flush mounted version

Touch Screen Controller



Part Number - 90001254

Glass touch display for controlling and configuring the boxes

Dim. (W x H x D) 110 x 93 x 19 mm

99 mm display flush mounted version

Duct Support Set



Part Number - 90001250

Duct support sets for bilateral connection of Airflex Pro

Set consists of 2 connection plates each supporting 7 connections

Keeps ducting apart and off the building fabric reducing noise transmition and thermal bridging

COMPONENTS

Duct Support Set



Part Number - 90001251

Duct support set for one-sided connection of Airflex Pro

Set consists of 1 connection plate supporting 13 connections

Keeps ducting apart and off the building fabric reducing noise transmition and thermal bridging

Airflex Pro Round Ducting



Part Number - 9041130

50 mm coil (round)
Dimensions 75 mm O/D

Airflex Pro Round Clip



Part Number - 90000352

Airflex Pro round duct clip Sold in packs of 10

Sealing Rings



Part Number - 9041133

Airflex Pro round sealing rings Sold in packs of 10 Dimensions 75 mm O/D

Blanking caps



Part Number - 90001260

Airflex Pro Round connection/ blanking cap

Supplied as a set of 2 and fits all versions of the MultiPlexBox

Dimensions 75 mm O/D

Round Rigid Ducting



Airflow has a large range of 125 mm round rigid components to complement the 125 mm straight through MultiPlexBox.

The details and part numbers are available on our web site www.airflow.com

COMMERCIAL MVHR COMPATIBILE WITH MULTIPLEXBOX

Duplexvent Flexi







DUPLEXVENT

A range of five centralised commercial heat recovery units with a flow rate up to 1484 l/s (5342 m³/h) at 200 Pa. Suitable for commercial and industrial applications, these units are available in a range of sizes and configurations.

Duplexvent Multi eco





DUPLEXVENT®

An eleven unit, side entry range of MVHR, with a flow rate up to 3083 l/s (11100 m³/h) at 200 Pa. Customisable to the projects specification, these units are very versatile.



Duplexvent Multi eco V



DUPLEXVENT

Six MVHR units with top entry access. These indoor units have a flow rate up to 3083 l/s (11100 m³/h) at 200 Pa. Suitable for commercial and industrial applications these units are customisable to the projects specification.

Duplexvent Multi eco Roof





DUPLEXVENT®

An eight unit range with a flow rate up to 3083 l/s (11100 m³/h) at 200 Pa. These units are suitable for outdoor installation, on the roof of buildings, where space inside the building is minimal.





Duplexvent Rotary



DUPLEXVENT

Seven indoor MVHR units that utilise a rotary wheel heat exchanger. The range has a flow rate up to 4444 l/s (16000 m³/h) at 200 Pa.

Duplexvent Rotary Roof











DUPLEXVENT®

Seven MVHR units with a flow rate up to 4000 l/s (14400 m³/h) at 200 Pa. The Rotary Roof range is suitable for outdoor installations on top of buildings where room internally is short for space.

More details on the Duplexvent range from our web site or Commercial MVHR brochure (80000975)

FIELD SUPPORT

Field support





Airflow do not view any of our customers as a short-term arrangement. We believe that by working together in partnership we can achieve better results in realising our shared objectives to deliver efficient, effective and reliable ventilation solutions.

Our knowledgeable, trained technicians can provide support to ensure your ventilation project runs smoothly and where issues arise, they can advise on the most suitable course of action to provide a successful outcome.

Airflow offers full field support across the UK and are supported by an internal technical team offering help and support for any issues or queries.



Contact us



Airflow Developments Limited

Tel: 01494 525252 e-mail: info@airflow.com

Customer Services

Tel: 01494 560800

e-mail: customer_services@airflow.com

Technical Support

Tel: 01494 560950

e-mail: technical_support@airflow.com

Airflow Developments Limited

Aidelle House, Lancaster Road, Cressex Business Park, High Wycombe, Buckinghamshire, United Kingdom, HP12 3QP

Registered company 550374

airflow.com

Also Available Through









Connect With Us!



AirflowD



AirflowDevelopments1



AirflowD



airflowdevelopmentsltd



Airflow Developments



Airflow Developments



UNITED KINGDOM (head office) Airflow Developments Limited Aidelle House, Lancaster Road Cressex Business Park High Wycombe, Bucks. HP12 3QP.

Tel: +44 (0) 1494 525252 Email: info@airflow.com Web: airflow.com GERMANY

Airflow Lufttechnik GmbH Postfach 1208 D-53349 Rheinbach, Germany

Tel: +49 (0) 2226 92050 Email: info@airflow.de Web: airflow.de CZECH REPUBLIC
Airflow Lufttechnik - Praha
Hostynska 520
10800 Praha 10
Prague, Czech Republic

Tel: +42 (0) 2747 72230 Email: info@airflow.cz Web: airflow.cz